



## הוראות להורדת SOLIDWORKS גרסת סטודנט

1. תעבור בקישור: [SOLIDWORKS אתר](#)

### Contact Information

FIRST NAME

John

LAST NAME

Smith

EMAIL

johns@matirix.com

Student

מלא פרטים בשדות הרלוונטיים

### Product Information

I already have a Serial Number that starts with 9020

☒ Yes☐ No

SOLIDWORKS Version

☒ 2024 (SP0.1)☐ 2023 (SP2.1)☐ 2022-2023 (SP3.1)

סמן Yes

בחר גרסה

בסוף לחץ כאן

Request Download

Systematics SolidWorks Corporation ("DS SolidWorks")

I Student Access for trial purposes. SOLIDWORKS

I decline

Accept and Continue

בדף החדש שנפתח לחץ על  
Accept and Continue



# SOLIDWORKS Community Access

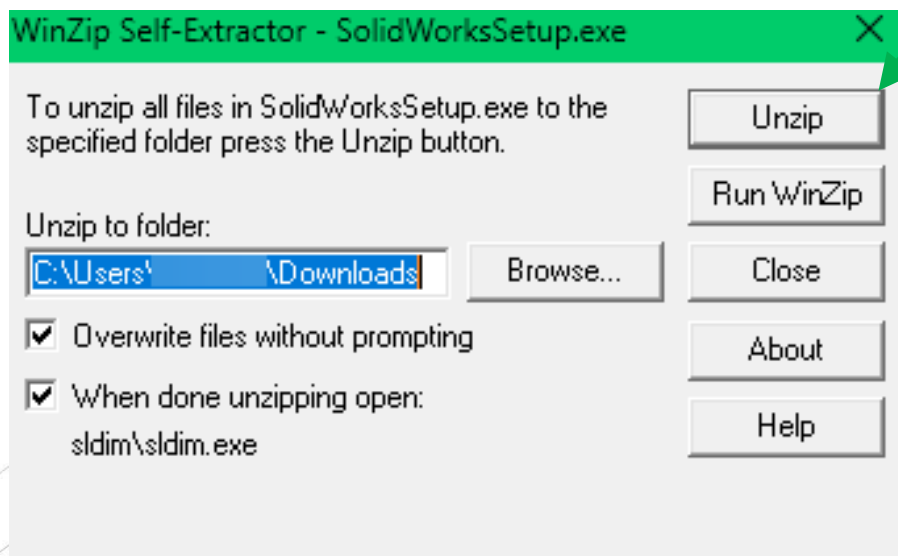
For qualified educators, students, military, sponsored organizations. For eligible makers and hobbyists, please explore our new [Maker portfolio](#).

You may, depending on the type of license you've selected, receive a confirmation email with this information. However, we recommend that you write it down, print it, or take a screen capture anyway and keep it in a safe place. Emails occasionally get clobbered by spam filters, accidentally deleted, or simply misplaced.

בדף החדש שנפתח לחץ על  
Download

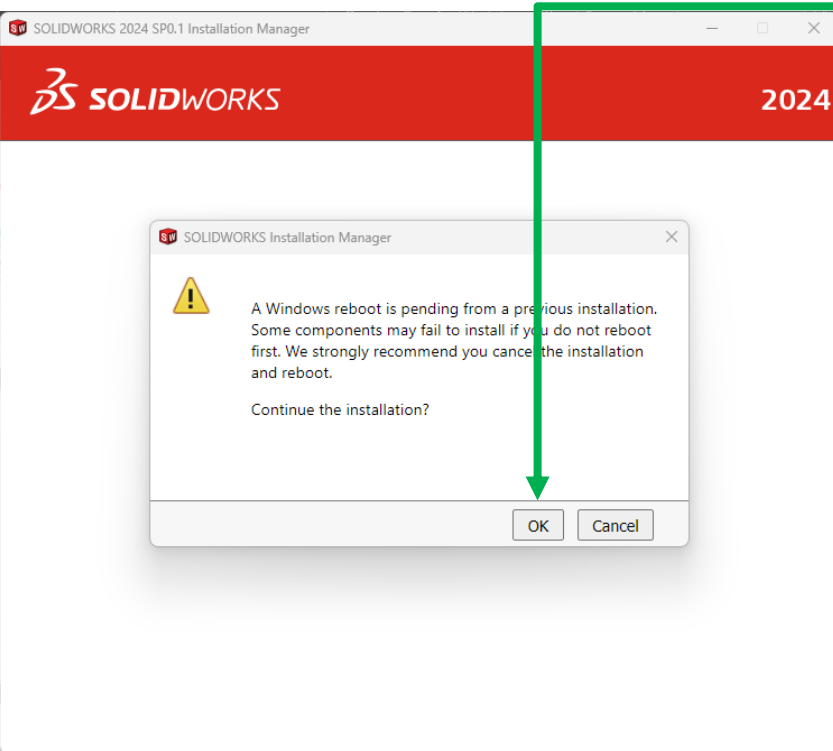
Download

2. תפעיל את הקובץ שהורדת  
לאחר מכן לחץ Unzip

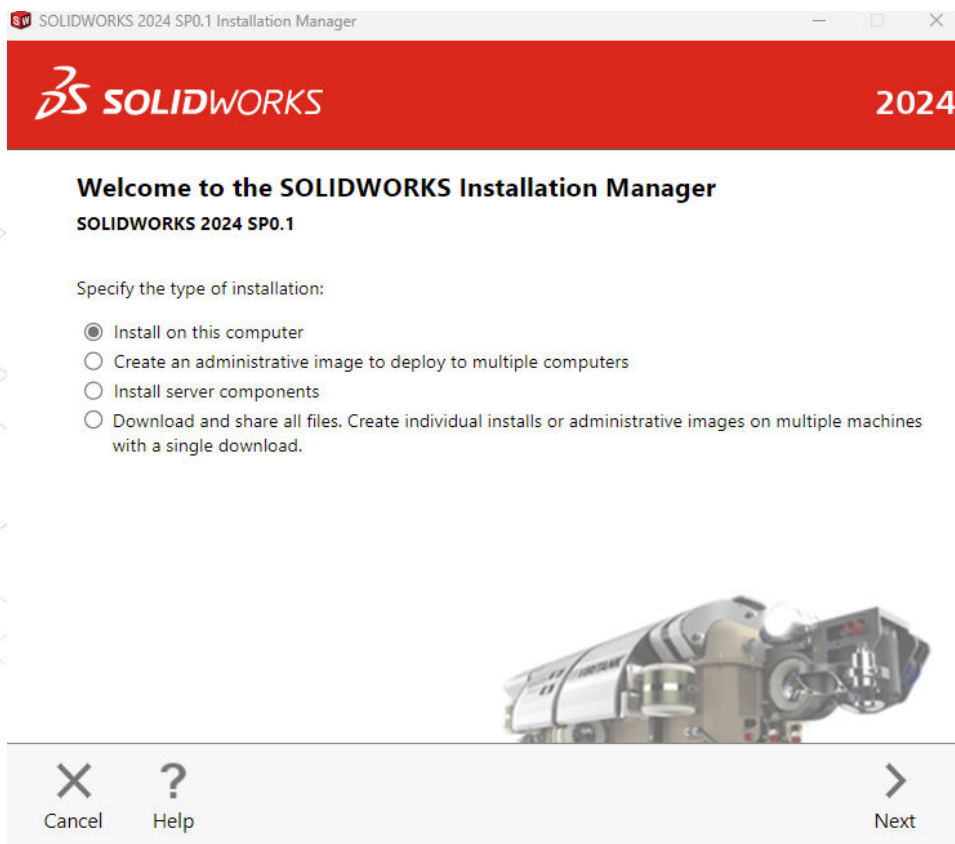




3. אם הנך רואה חלון זה - SOLIDWORKS ממליץ לבצע אתחול מחדש למחשב לפני שממשיכים עם ההתקנה ברוב המקרים ניתן ללחוץ OK ולהמשיך



4. לחץ על Next





5. יש להזין אחד מהמספרים סידוריים הבאים:

9020 0087 8313 2724 9DQ7 YSBC

או

9020 0087 2500 2503 JKCR 83F4

SOLIDWORKS 2024 SP0.1 Installation Manager

**SOLIDWORKS** 2024

**Serial Number**

Enter your serial number information

3D Design

☒ SOLIDWORKS

9020 0087 2500 2503 JKCR 83

Visualization  
Visualize, Visualize Boost

Simulation  
Flow Simulation, Motion, Plastics, Simulation

CAM ⓘ  
CAM

Technical Communication  
Composer, Composer Player Pro, Inspection, MBD

Electrical Design

Cancel Help Back Next

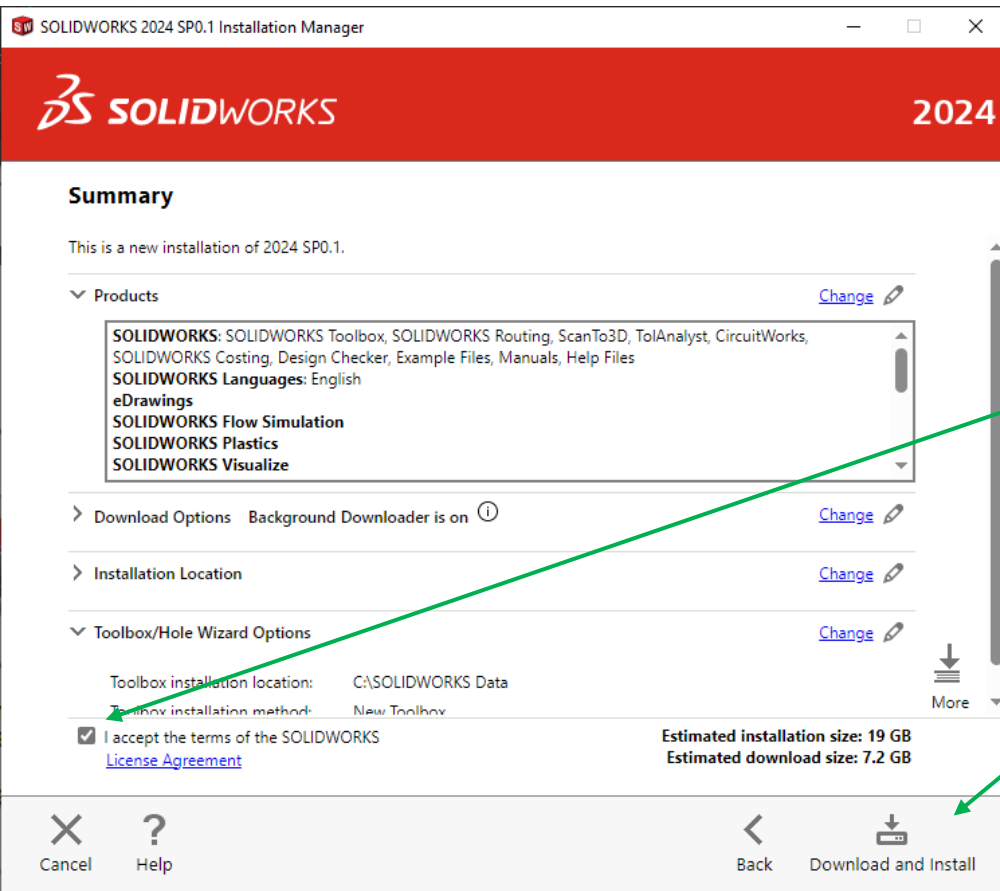
בסוף לחץ  
על Next



3D CAD / PLM

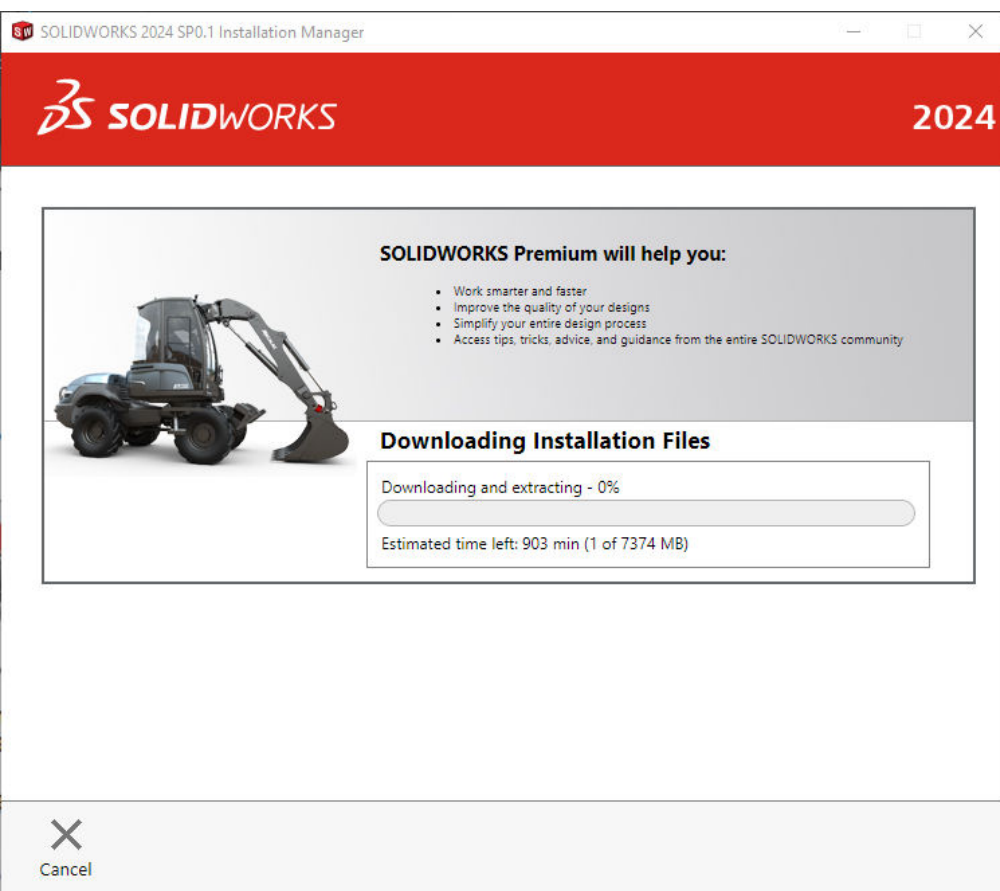
SOLIDWORKS

Systematics



6. סמן תיבת סימון  
ולחץ על

Download and Install



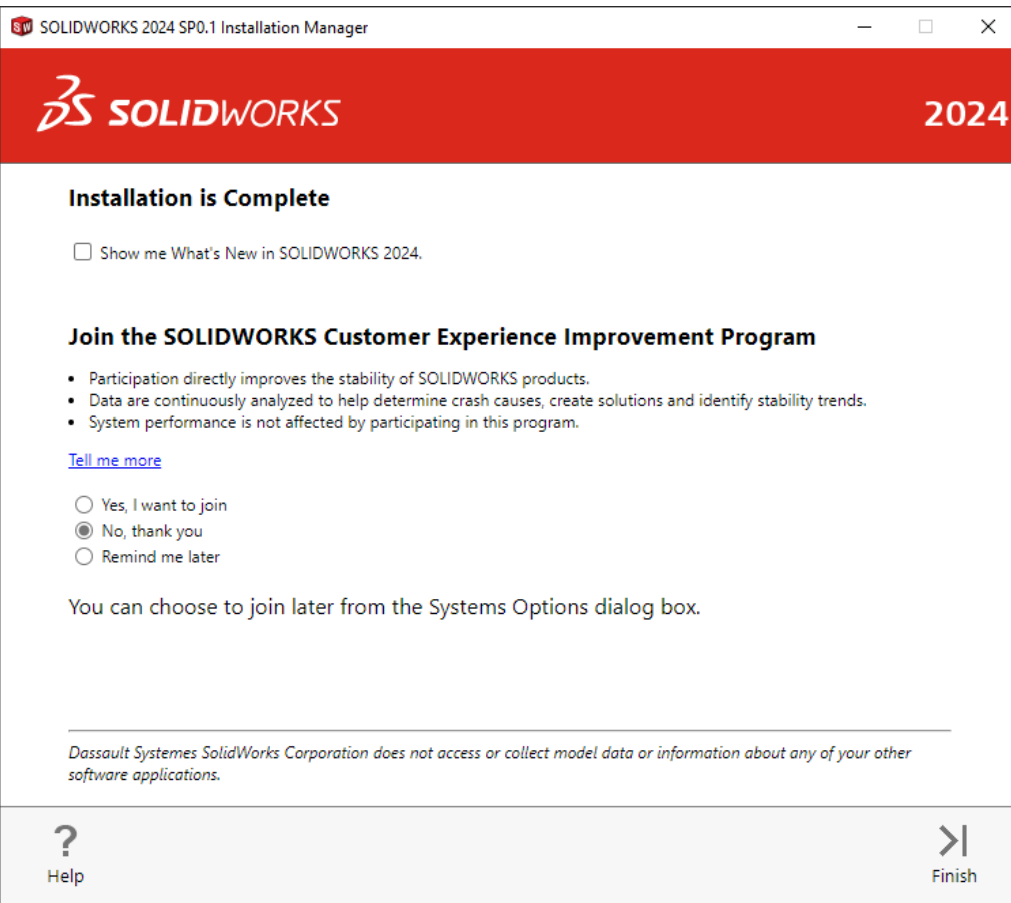
7. המתן עד לסיום  
ההורדה וההתקנה



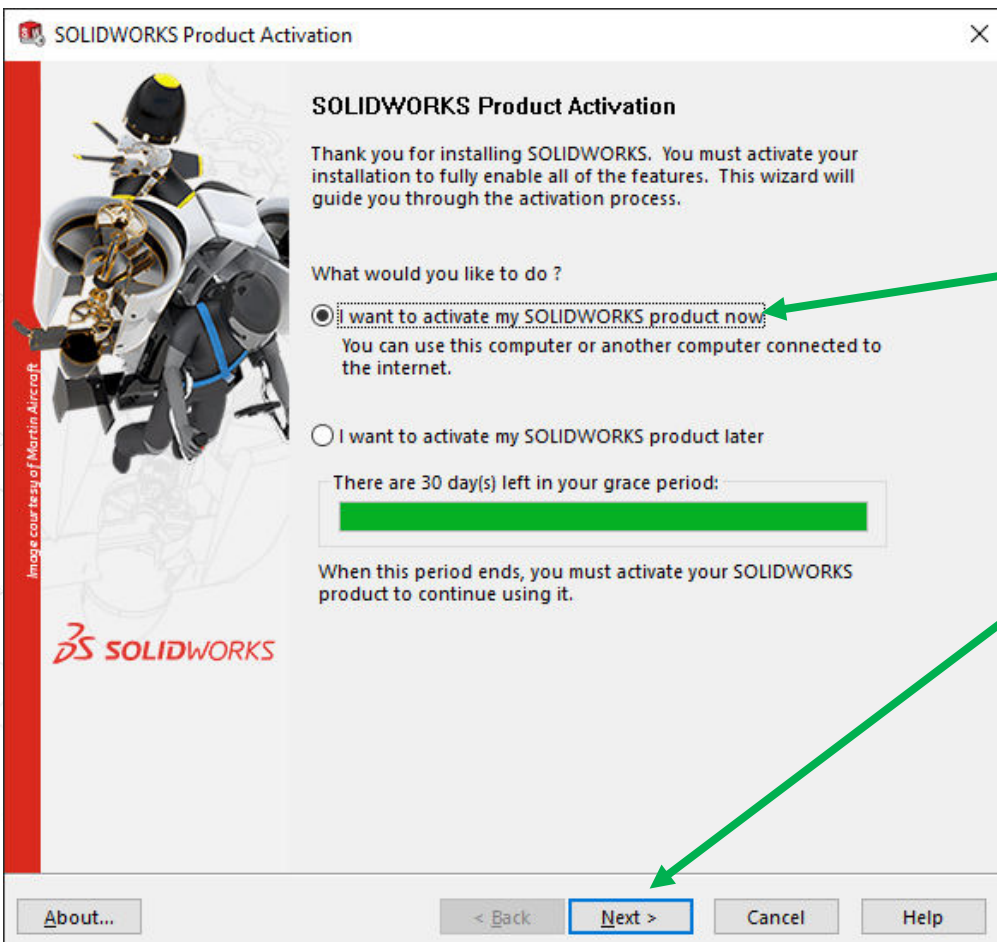
3D CAD / PLM

SOLIDWORKS

Systematics



7. כאשר ההתקנה  
הסתיימה לחץ  
Finish



8. בהפעלה הראשונית  
סמן אפשרות  
I want to activate my  
SOLIDWORKS  
product now  
ולחץ Next



**SOLIDWORKS Product Activation**

**Activate/Deactivate Your SOLIDWORKS Product**

To activate your SOLIDWORKS product you must request a license key from SOLIDWORKS. The Activation Wizard will help you collect the information necessary to activate your product.

Product:

Select All  
Deselect All

How would you like to activate?

☒ Automatically over the Internet (recommended)  
☐ Manually via e-mail

Contact Information (Required):  
E-mail:

We respect your privacy. To learn about how DS SolidWorks Corporation protects your privacy, please review our [Privacy Policy](#).

About... < Back **Next >** Cancel Help

9. בחר אפשרות

Automatically over the Internet (recommended)

מלא את כתובת האימייל

ולחץ Next

**Result**  
**Activation/Reactivation Succeeded.**

Currently activated products:

Product	Expires
SOLIDWORKS Premium	7-31-2026
SOLIDWORKS CAM Professional	7-31-2026
SOLIDWORKS Composer Professional	7-31-2026
SOLIDWORKS Electrical Professional	7-31-2026
SOLIDWORKS Flow Simulation	7-31-2026
Electronics Module for SOLIDWORKS Flow Simulation	7-31-2026
HVAC Module for SOLIDWORKS Flow Simulation	7-31-2026
SOLIDWORKS MBD Standard	7-31-2026
SOLIDWORKS Plastics Premium	7-31-2026
SOLIDWORKS Simulation Premium	7-31-2026
SOLIDWORKS Visualize Professional	7-31-2026

Refresh

About... < Back **Finish** Cancel Help

10. לחץ Finish